Maine Office of Tourism Visitor Tracking Research 2012 Calendar Year Annual Report

Regional Insights: Downeast & Acadia

Prepared by



April 2013

Introduction and Methodology



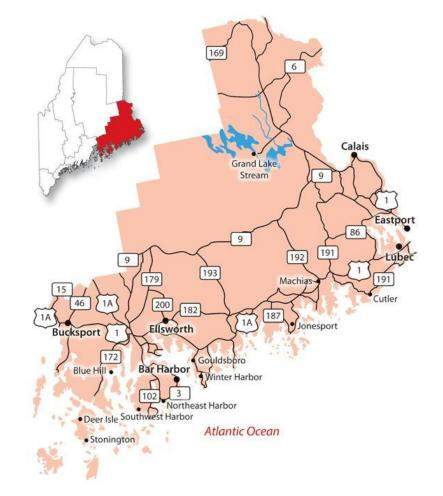
- The Maine Office of Tourism has commissioned DPA to conduct a visitor research program
 designed to provide information on tourism activity in Maine and explore the motivations of
 visitors. The Maine Office of Tourism Visitor Research Program is conducted online, with survey
 participants recruited from the ResearchNow national online panel.
- Information is gathered using three main surveys on an ongoing basis:
 - Regional Travel Survey
 - Includes travelers living in New England, NJ, NY, PA, DE, MD, DC, and Eastern Canada;
 - Respondents are screened to see if they have taken an overnight trip to Maine in the past four weeks. If they have, they are asked to complete the Maine Overnight Visitors Survey.
 - Maine Day Visitor Survey
 - Includes travelers living within Maine or within a 100-mile radius of Maine's borders who have taken a day trip in Maine that is at least 50 miles from home within the past four weeks.
 - National Omnibus Survey
 - Includes a nationally balanced sample of US residents; and
 - Used to determine the incidence of travel nationwide and Maine's share of that travel.



- This report outlines results from calendar year 2012, with travel occurring between January 2012 and December 2012.
- Data was collected between January 1st and December 15th 2012. The number of completed statewide surveys collected for each research component are as follows:
 - Maine Overnight Visitor Survey 2,497
 - Maine Day Visitor 1,520
 - National Omnibus Survey 17,722



- The following report includes data on leisure visitors to the **Downeast and Acadia** tourism region, and is based on:
 - 215 overnight leisure visitors, and
 - 68 day leisure visitors.





Overnight Leisure Visitors: Traveler Description



Overnight Leisure Visitor Demographics

Overnight leisure visitors to the Downeast & Acadia region average just under 50 years
old with annual household incomes averaging around \$120,000. A higher proportion of
visitors to this region are college-educated than for the State of Maine as a whole, and
this region's visitors are also more affluent.

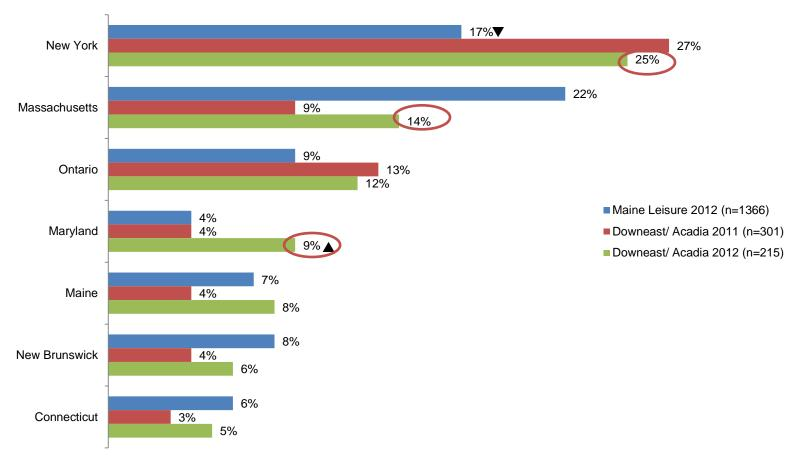
| Overnight, Leisure Visitors | Maine Leisure 2012 (n=1366) | Downeast/ Acadia 2011 (n=301) | Downeast/ Acadia 2012 (n=215) | |
|-----------------------------|-----------------------------------|-------------------------------------|-------------------------------------|--|
| Age: | | | | |
| < 35 | 22%▼ | 26% | 23% | |
| 35 - 44 | 17% | 22% | 15%▼ | |
| 45 - 54 | 22% | 16% | 23%▲ | |
| 55 + | 39%▲ | 36% | 39% | |
| Mean Age (Years) | 49.0 | 46.3 | 48.9 | |
| Income: | | | | |
| < \$50,000 | 10% | 8% | 10% | |
| \$50,000 - \$99,000 | 32% | 28% | 25% | |
| \$100,000 + | 43% | 52% | 51% | |
| Mean Income (Thousands) | \$113.47 | \$127.59 | \$119.74 | |
| Female | 49%▼ | 50% | 49% | |
| College Degree or Higher | 79%▲ | 84% | 86% | |
| Married | 63% | 61% | 65% | |
| Employed Full Time | 60% | 64% | 63% | |



Overnight Leisure Visitor Residence

- Consistent with 2011, the largest percentage of overnight leisure visitors to the Downeast & Acadia region are from New York, accounting for one-fourth of the region's visitors. This is followed by Massachusetts and Ontario.
- The Downeast & Acadia region attracted a larger proportion of visitors from New York and Maryland than the rest of Maine, and a lesser proportion of visitors from Massachusetts.

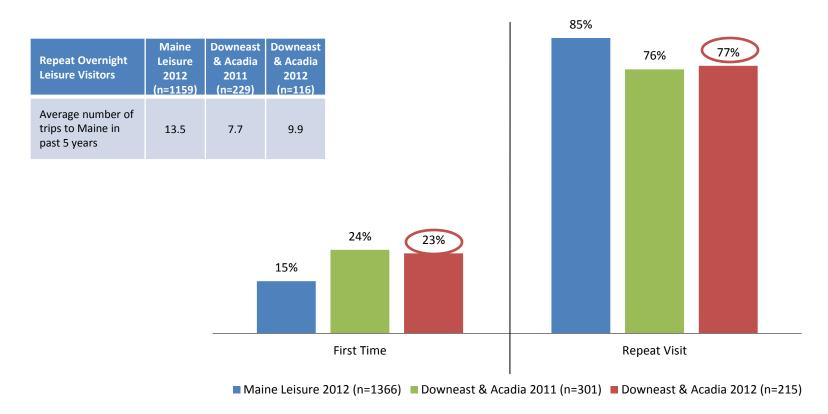
State/ Province of Residence





First-Time vs. Repeat Visitors

• One-fourth of overnight leisure visitors to the Downeast & Acadia region are visiting Maine for the first time, a higher proportion than for the State of Maine as a whole.

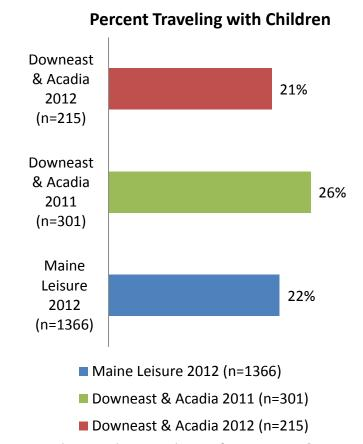




Party Size and Composition

• One-fifth of overnight leisure visitors to the Downeast & Acadia region traveled with children while visiting the area in 2012, consistent with visitors to the State of Maine as a whole.

Average Number of People in Travel Party 3.0 2.9 2.9 Maine Leisure 2012 Downeast & Acadia 2011 (n=301) Downeast & Acadia 2012 (n=215)





Regional Q24. Including yourself and any children, how many people were in your immediate travel party on this specific trip to Maine? Regional Q25. How many of these people were: Children?

■▼ notes significant difference between 2011 and 2012 at the 95% confidence level.

Red circled figures highlight significant differences between visitors for this region and visitors to the State as a whole.

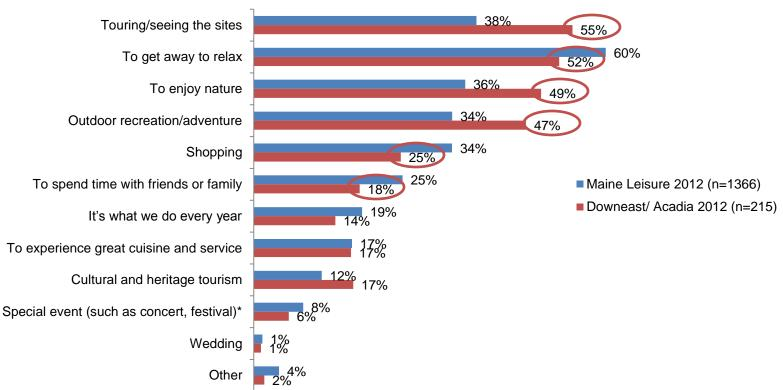
Overnight Leisure Visitors: Trip Experience



Primary Purpose of Overnight Leisure Trips

- Most overnight leisure visitors to the Downeast & Acadia region came primarily for touring/seeing the sights or to get away to relax. Enjoying nature and outdoor recreation were also commonly cited reasons for visiting.
- Visitors to this region were more likely than those visiting other regions to come primarily for touring/seeing the sights, to enjoy nature, and for outdoor recreation. Shopping and getting away to relax were less common reasons for visiting as compared to visitors in the rest of the State.

Primary Purpose of Overnight Leisure Trips



Regional Q7. What was the <u>primary</u> purpose of your most recent leisure trip in Maine?

*Includes wedding before 6/2012. Due to a revision to response options in 2012, direct comparisons between 2011 and 2012 data cannot be made.

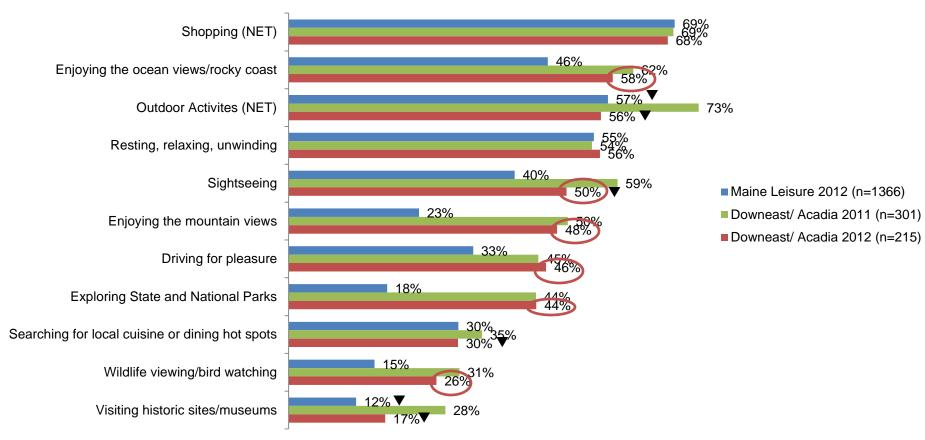


▼ notes significant difference between 2011 and 2012 at the 95% confidence level

Overnight Leisure Trip Activities

- Shopping activities were the most popular among visitors to the Downeast & Acadia region, with two-thirds reporting that they shopped while in the area. Enjoying the ocean views, outdoor activities, and resting/relaxing/unwinding were also popular.
- 2012 showed a drop in the proportion of overnight leisure visitors participating in some activities *outdoor activities*, *sightseeing*, *visiting historic sites*, and *searching for local cuisine*.

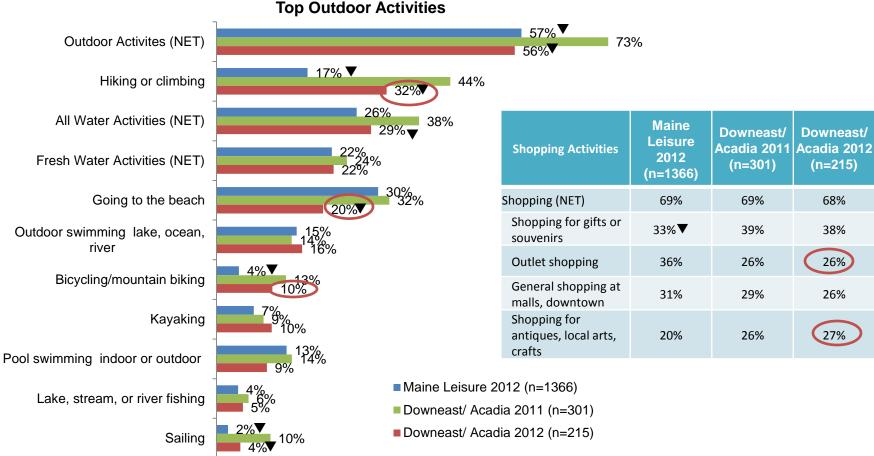
Top Trip Activities





Overnight Leisure Outdoor Trip Activities

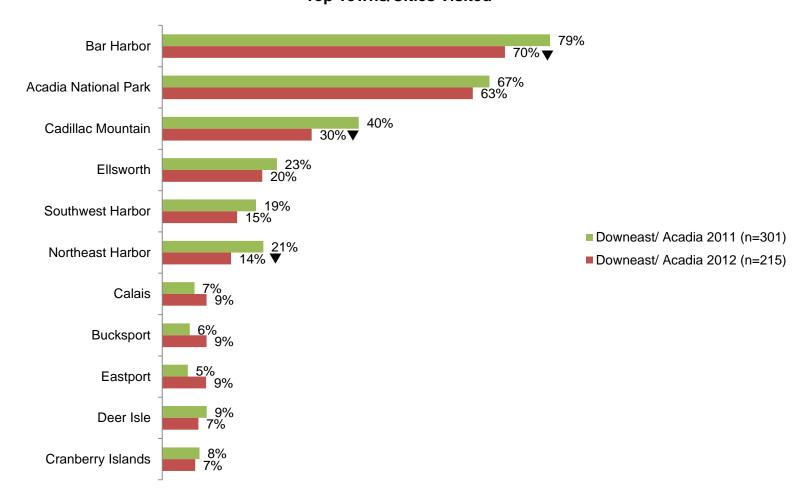
Among leisure visitors to the Downeast & Acadia region, hiking/climbing and various water activities were the most popular outdoor activities. Despite being the most popular outdoor activities among visitors to this region, each showed declines from 2011 reported activities.





Towns & Cities Visited

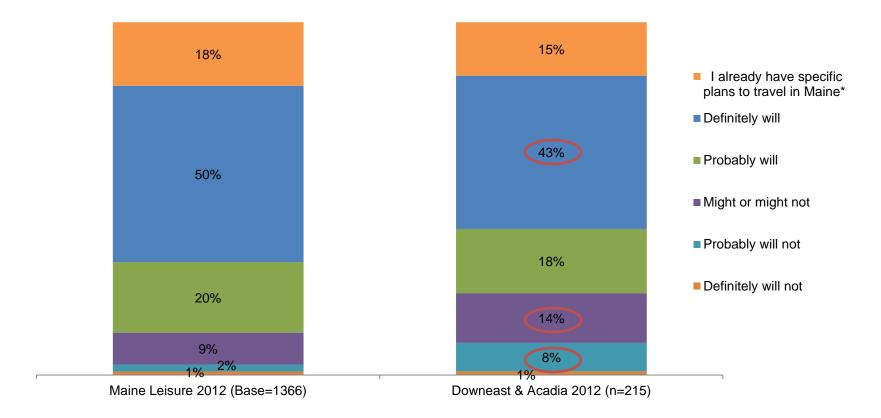
 Bar Harbor and Acadia National Park remain the most commonly visited areas within the Downeast & Acadia region.
 Top Towns/Cities Visited





Future Travel Likelihood

 More than half of overnight leisure visitors to the Downeast & Acadia region indicated that they definitely would travel to Maine in the future or already had specific plans to do so. This is a lesser proportion than responded similarly among visitors to the State of Maine as a whole.





Regional Q37. How likely will you be to travel in Maine in the next two years?

^{*}Added in Summer 2012. Due to a revision to response options and question wording in 2012, direct comparisons between 2011 and 2012 data cannot be made.

Day Leisure Visitors: Traveler Description



Sample Size Caution:

Please note the small sample size of day leisure visitors to the Downeast & Acadia region (68). Data on the following pages should be used for directional purposes only.



Day Leisure Visitor Demographics

There is generally year-over-year stability in the demographic profile of leisure day visitors to the Downeast & Acadia region in 2012 as compared to the same period in 2011. Compared to visitors to the rest of the State, day leisure visitors to Downeast & Acadia are a bit older. Corresponding to this older visitor, fewer are employed full time.

| Day, Leisure Visitors | Maine Leisure 2012 (n=803) | Downeast/ Acadia 2011 (n=122) | Downeast/ Acadia 2012 (n=68*) | |
|--------------------------|----------------------------------|-------------------------------------|-------------------------------------|--|
| Age: | | | | |
| < 35 | 19%▼ | 16% | 9% | |
| 35 - 44 | 17% | 18% | 14% | |
| 45 - 54 | 22% | 18% | 19% | |
| 55 + | 41% | 48% | 58% | |
| Mean Age (Years) | 49.0p | 50.3 | 55.0 | |
| Income: | | | | |
| < \$50,000 | 15% | 25% | 25% | |
| \$50,000 - \$99,000 | 44% | 51% | 43% | |
| \$100,000 + | 41% | 23% | 34% | |
| Mean Income (Thousands) | \$101.11▲ | \$ 84.17 | \$ 92.30 | |
| Female | 47% | 61% | 34%▼ | |
| College Degree or Higher | 72% | 74% | 71% | |
| Married | 64% | 70% | 68% | |
| Employed Full Time | 60% | 42% | 46% | |



^{*}Please note small sample size. Data should be used for directional purposes only.

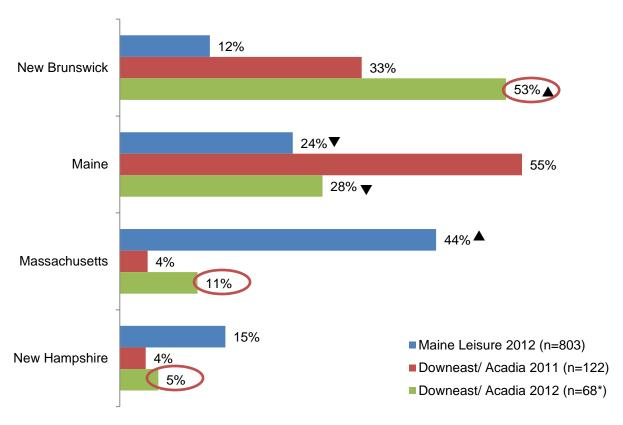
▲ ▼ notes significant difference between 2011 and 2012 at the 95% confidence level

Red circled figures highlight significant differences between visitors for this region and visitors to the State as a whole.

Day Leisure Visitor Residence

 Differing from overnight leisure visitors to the Downeast & Acadia region, day leisure visitors are most likely to be from New Brunswick. Though directional shifts can be seen year-over-year, these results need to be viewed cautiously due to the small sample of 2012 day leisure visitors to this region.

State/ Province of Residence





First-Time vs. Repeat Visitors

- One in ten day leisure visitors to the Downeast & Acadia region are visiting Maine for the first time, a similar proportion than for the State of Maine as a whole.
- This proportion of first-time day visitors is lower than for overnight leisure visitors to the Downeast & Acadia region.

| | | | | | | 1 | | 95% | | 94% | 92% | |
|--|-------------------------------------|--|--|----|----|--------------|--|-----|--|-----|-----|--|
| Repeat Leisure Day Visitors | Maine Leisure 2012 (n=510) | Downeast & Acadia 2012 (n=56) | | | | | | | | | | |
| Average number of trips to Maine in past 5 years | 22.5 | 34.0 | | | | | | | | | | |
| | | | | | | | | | | | | |
| | | | | | | | | | | | | |
| | | | | | | | | | | | | |
| | | | 5% | 6% | 8% | | | | | | | |
| | | ■ Mair | First Time ■ Maine Leisure 2012 (n=803) ■ Downeast & Aca | | | t & Acad | Repeat Visit dia 2011 (n=122) ■ Downeast & Acadia 2012 (n=68) | | | | | |

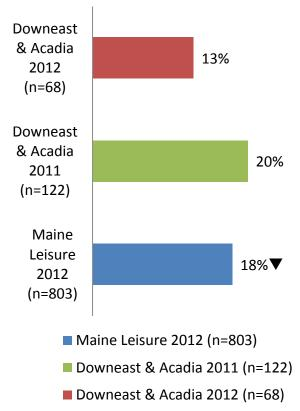


Party Size and Composition

 One in ten day leisure visitors to the Downeast & Acadia region traveled to the area with children, consistent with the proportion of day leisure visitors statewide traveling with children.

Average Number of People in Travel Party 2.9 2.6 2.5 Maine Leisure 2012 Downeast & Acadia 2011 (n=122) Downeast & Acadia 2012 (n=68)

Percent Traveling with Children





Q7. Including yourself and any children, how many people were in your immediate travel party on this trip? Q8. How many of these people were: Children

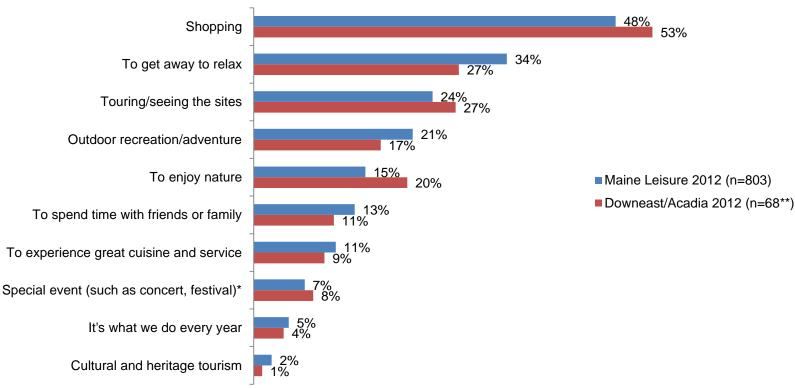
Day Leisure Visitors: *Trip Experience*



Primary Purpose of Day Leisure Trips

 Overall, day leisure visitors to the Downeast & Acadia region report the primary purpose for their trip was for shopping. This is not surprising given the high proportion of Canadian day visitors to this region.

Primary Purpose of Day Leisure Trips





^{*} Includes wedding before 6/2012. Due to a revision to response options in 2012, direct comparisons between 2011 and 2012 data cannot be made. **Please note small sample size. Data should be used for directional purposes only.

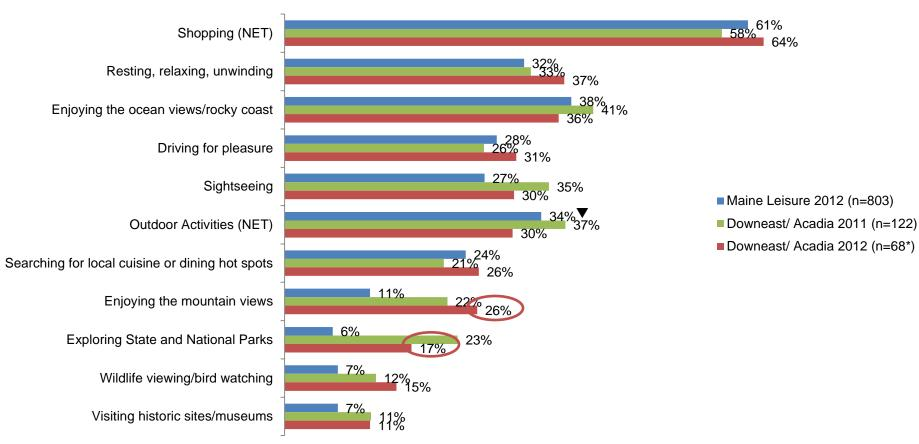
▼ notes significant difference between 2011 and 2012 at the 95% confidence level

24

Day Leisure Trip Activities

- Consistent with the primary trip purpose cited by travelers, two-thirds of day leisure visitors to the Downeast & Acadia region report doing some *shopping* while here.
- Not surprisingly, day leisure visitors to this region are more likely than visitors to the rest of the State to be *enjoying the mountain views* and *exploring State and National Parks* while visiting.

Top Trip Activities





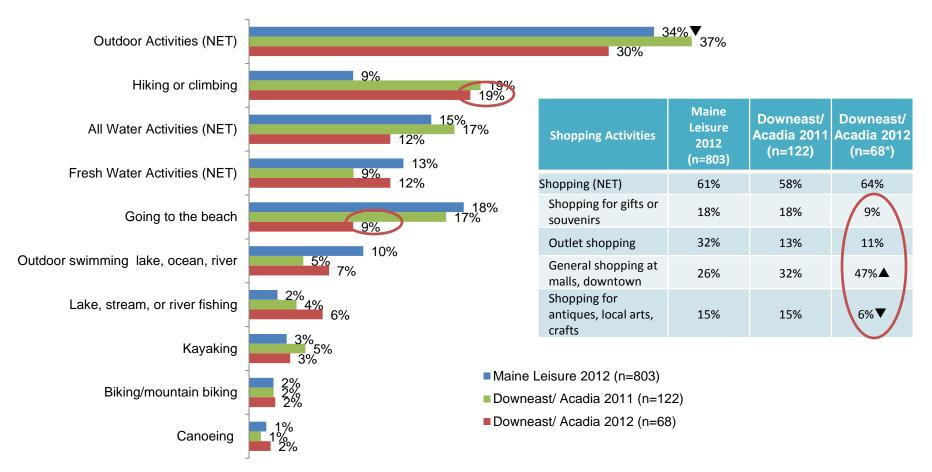
Day Q10. In which of the following activities did you participate during your most recent trip to Maine? *Please note small sample size. Data should be used for directional purposes only.

notes significant difference between 2011 and 2012 at the 95% confidence level

Day Leisure Outdoor Trip Activities

Hiking/climbing and water activities are the most popular outdoor activities among day leisure
visitors to the Downeast & Acadia region. Hiking/climbing is a more popular activity for this region
than it is for the State as a whole.







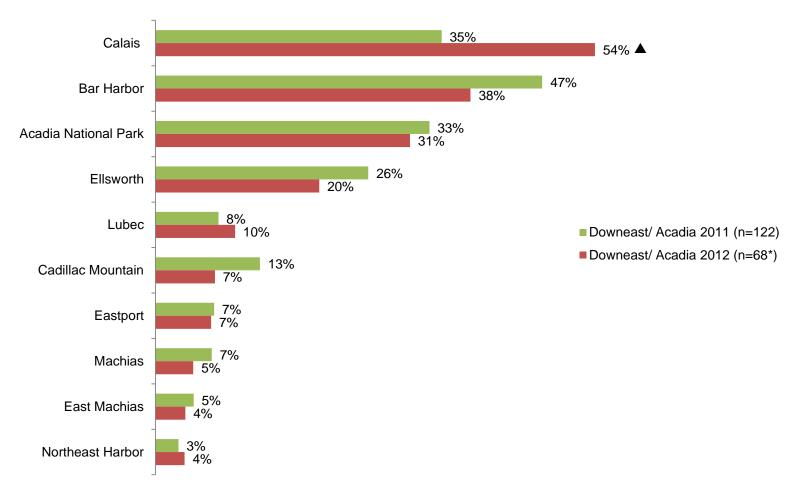
^{*}Please note small sample size. Data should be used for directional purposes only.

notes significant difference between 2011 and 2012 at the 95% confidence level

Towns & Cities Visited

• Half of day leisure visitors spent some time in Calais while in the Downeast & Acadia region, a directional increase over 2011. Visitation to Calais is consistent with the high proportion of day visitors visiting this region from the neighboring province of New Brunswick.

Top Towns/Cities Visited





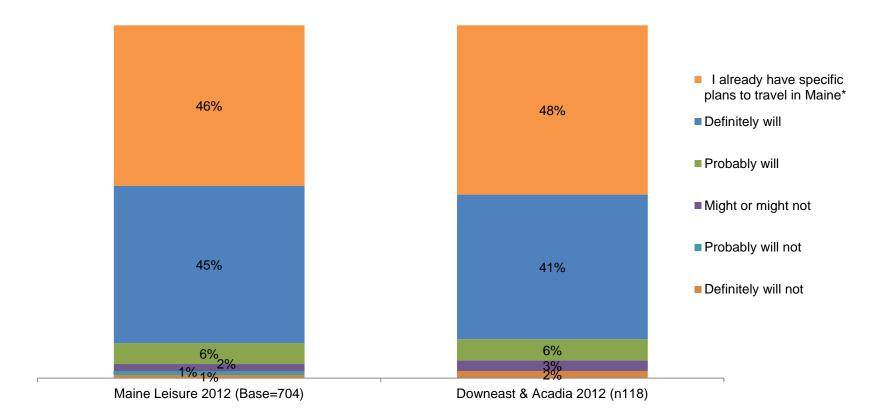
Day Q12: Within the region you visited, what specific towns or cities did you visit? (Please check all that apply) *Please note small sample size. Data should be used for directional purposes only.

notes significant difference between 2011 and 2012 at the 95% confidence level

Red circled figures highlight significant differences between visitors for this region and visitors to the State as a whole.

Future Travel Likelihood

• Nine in ten day leisure visitors to the Downeast & Acadia region indicated that they definitely would travel to Maine in the next two years or already had specific plans to do so, with half indicating that they already specific plans.





Comparison of *Downeast & Acadia*Visitors to Maine Visitors



Comparisons

- Visitors to the Downeast & Acadia region and visitors to the State of Maine as a whole differ in a
 few areas. These variations can be seen primarily in the average age and income of visitors, as well
 as their reasons for traveling and the activities they participate in while visiting.
- Popular trip activities and stated purpose of trips closely follow the outdoor and scenic opportunities in the Downeast & Acadia region.
- Highlights:
 - Visitor Origin
 - A greater proportion of overnight visitors from New York and Maryland.
 - A greater proportion of day visitors from New Brunswick.
 - A lesser proportion of overnight and day visitors from Massachusetts.
 - Visitor Demographics
 - A greater proportion of overnight travelers visiting for the first time.
 - A **greater proportion** of day visitors over the age of 55, and a higher average age of visitors, as well as a **lesser proportion** of day visitors who are employed full-time.
 - A **greater proportion** of overnight visitors earning \$100,000 or more per year, and a higher average annual household income overall
 - A greater proportion of overnight visitors with a college degree



Comparisons Continued

- Highlights Continued:
 - Primary Purpose of Trip
 - Overnight day visitors **more** likely to be traveling to:
 - Tour/see the sites
 - Enjoy nature
 - Participate in outdoor recreation
 - Overnight visitors **less** likely to be visiting to:
 - Get away to relax
 - Shop
 - Spend time with family and friends
 - Trip Activities Overnight and Day Visitors
 - More likely to be:
 - Enjoying the mountain views
 - Exploring State and National Parks
 - Hiking/climbing
 - Less likely to be:
 - Going to the beach



Comparisons Continued

- Highlights Continued:
 - Trip Activities Only Overnight Visitors
 - More likely to be:
 - Enjoying the ocean views
 - Sightseeing
 - Driving for pleasure
 - Viewing wildlife/bird watching
 - Bicycling
 - **Less** likely to be:
 - Going to the beach





DPA
201 Lafayette Center
Kennebunk, ME 04043
207.985.1790
www.digitalresearch.com

